16 12

8

4

Jul/Aug/Sep


Current Year



GMT: Doctor DATUK K NAGARATNA Location: GUAM GMT CA: 5

		<u>Club</u> 20 0		<u>Clubs</u> 2008-2009	
Month	New Club Goal	Actual New <u>Clubs</u>	Actual Dropped <u>Clubs</u>	Gain/ Loss of <u>Clubs</u>	Gain/ Loss of <u>Clubs</u>
Jul/Aug/Sep	0	0	0	0	0
Oct/Nov/Dec	1	0	0	0	0
Jan/Feb/Mar	0	0	0	0	0
Totals	1	0	0	0	0

Club Results 2009-2010 Goal, New, Dropped, Gain/Loss 1 0.8 0.6 0.4 0.2 0 Jul/Aug/Sep Oct/Nov/Dec Jan/Feb/Mar Goal Actual Dropped Gain Loss C



YTD Status Quo Clubs 2009-2010

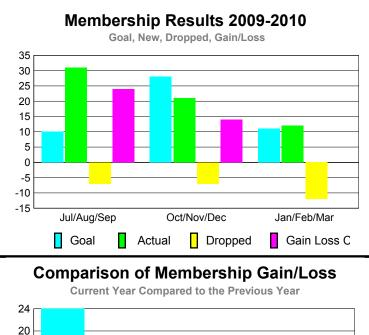
Status Quo Clubs Compared to Status Quo Members

6
4
2
0
-2
-4
-6

Jul/Aug/Sep Oct/Nov/Dec Jan/Feb/Mar

Status Quo Clubs Total Status Quo Members

MEMBERSHIP								
		<u>Member</u>	Membership					
		200	2008-2009					
	Net	Actual	Actual	Gain/	Gain/			
	Memb	New	Dropped	Loss of	Loss of			
Month	Goal	<u>Memb</u>	<u>Memb</u>	<u>Memb</u>	<u>Memb</u>			
Jul/Aug/Sep	10	31	-7	24	2			
Oct/Nov/Dec	28	21	-7	14	2			
Jan/Feb/Mar	11	12	-12	0	10			
Totals	49	64	-26	38	14			

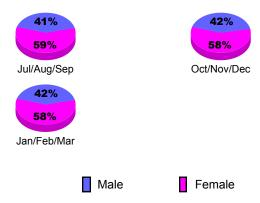


Gender Comparison 2009-2010

Oct/Nov/Dec

Jan/Feb/Mar

Previous Year




0


Jul/Aug/Sep

Current Year

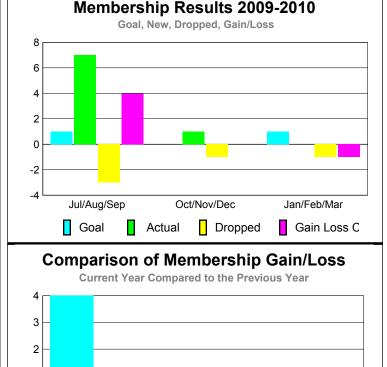
Location: MICRONESIA GMT: Doctor DATUK K NAGARATNA CLUBS Club Results Clubs 2008-2009 2009-2010 New Actual Actual Gain/ Gain/ Club New **Dropped** Loss of Loss of Month Goal Clubs Clubs Clubs Clubs Jul/Aug/Sep 0 0 0 0 0 Oct/Nov/Dec 0 0 0 0 0 Jan/Feb/Mar 0 0 0 0 0 Totals 0 0 **Club Results 2009-2010** Goal, New, Dropped, Gain/Loss 6 0 -2 -6 Jul/Aug/Sep Oct/Nov/Dec Jan/Feb/Mar Goal Gain Loss C Actual Dropped Comparison of Club Gain/Loss **Current Year Compared to the Previous Year** 6



YTD Status Quo Clubs 2009-2010



GMT CA: 5 **MEMBERSHIP Membership** Results <u>Membership</u> 2009-2010 2008-2009 Net Actual Actual Gain/ Gain/ Memb New Dropped Loss of Loss of Month Goal Memb Memb Memb Memb Jul/Aug/Sep 7 0 1 -3 4 Oct/Nov/Dec 0 0 -1 0 Jan/Feb/Mar 0 0 -1 -1 Totals 8 -5 0

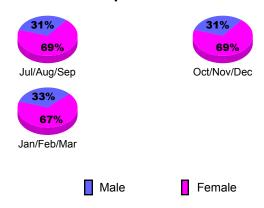


Gender Comparison 2009-2010

Oct/Nov/Dec

Jan/Feb/Mar

Previous Year





0

-2 -4

-6

Jul/Aug/Sep

Status Quo Clubs

Oct/Nov/Dec

Jan/Feb/Mar

Total Status Quo Members

Location: CNMI GMT CA: 5 **GMT: Doctor DATUK K NAGARATNA MEMBERSHIP CLUBS Club** Results Clubs **Membership** Results 2008-2009 2009-2010 2009-2010 New Actual Actual Gain/ Gain/ Net Actual Actual Gain/ Club New **Dropped** Loss of Loss of Memb New Dropped Loss of Month Month Goal Clubs Clubs Clubs Clubs Goal Memb Memb Memb Jul/Aug/Sep 0 0 Jul/Aug/Sep 0 0 0 0 0 0 0 Oct/Nov/Dec Oct/Nov/Dec 0 0 0 0 0 2 0 0 0 Jan/Feb/Mar Jan/Feb/Mar 0 0 0 0 0 3 -3 0 Totals 0 0 Totals 3 -3 0 **Club Results 2009-2010** Membership Results 2009-2010 Goal, New, Dropped, Gain/Loss Goal, New, Dropped, Gain/Loss 6 0 -2 -2 -3 -6 Jul/Aug/Sep Oct/Nov/Dec Jan/Feb/Mar Jul/Aug/Sep Oct/Nov/Dec Jan/Feb/Mar Goal Gain Loss C Dropped Actual Dropped Goal Actual Gain Loss C Comparison of Club Gain/Loss Comparison of Membership Gain/Loss **Current Year Compared to the Previous Year Current Year Compared to the Previous Year** 6 7 6 4 5 2 0 -2 2 -4 1 -6 Jul/Aug/Sep Oct/Nov/Dec Jan/Feb/Mar Jul/Aug/Sep Oct/Nov/Dec Jan/Feb/Mar Current Year Current Year Previous Year Previous Year Gender Comparison 2009-2010 YTD Status Quo Clubs 2009-2010 Status Quo Clubs Compared to Status Quo Members 6 **29**% 4 Jul/Aug/Sep 2

<u>Membership</u>

2008-2009

Gain/

Loss of

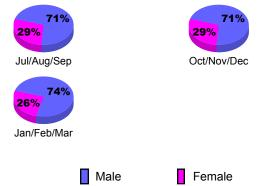
Memb

7

1

0

8





2 0 -2

-4

-6

Jul/Aug/Sep

Status Quo Clubs

Oct/Nov/Dec

Jan/Feb/Mar

Total Status Quo Members

Location: MARSHALL ISLANDS GMT CA: 5 **GMT: Doctor DATUK K NAGARATNA MEMBERSHIP CLUBS Club** Results Clubs **Membership** Results <u>Membership</u> 2008-2009 2009-2010 2008-2009 2009-2010 New Actual Actual Gain/ Gain/ Net Actual Actual Gain/ Gain/ Club New **Dropped** Loss of Loss of Memb New Dropped Loss of Loss of Month Month Goal Clubs Clubs Clubs Clubs Goal Memb Memb Memb Memb Jul/Aug/Sep 0 0 Jul/Aug/Sep 0 0 -5 0 0 0 1 0 Oct/Nov/Dec Oct/Nov/Dec 0 0 0 0 0 2 0 -1 -1 1 Jan/Feb/Mar Jan/Feb/Mar 0 0 0 0 0 0 0 Totals 0 0 Totals -1 0 -4 **Club Results 2009-2010** Membership Results 2009-2010 Goal, New, Dropped, Gain/Loss Goal, New, Dropped, Gain/Loss 6 2 1.6 1.2 8.0 0 0.4 n -2 -0.4 -0.8 -1.2 -6 Jul/Aug/Sep Oct/Nov/Dec Jan/Feb/Mar Jul/Aug/Sep Oct/Nov/Dec Jan/Feb/Mar Goal Gain Loss C Dropped Actual Dropped Goal Actual Gain Loss C Comparison of Club Gain/Loss Comparison of Membership Gain/Loss **Current Year Compared to the Previous Year Current Year Compared to the Previous Year** 6 0 4 2 -1 0 -2 -2 -3 -4 -4 -5 -6 Jul/Aug/Sep Oct/Nov/Dec Jan/Feb/Mar Jul/Aug/Sep Oct/Nov/Dec Jan/Feb/Mar Current Year Current Year Previous Year Previous Year Gender Comparison 2009-2010 YTD Status Quo Clubs 2009-2010 Status Quo Clubs Compared to Status Quo Members 61% 6 **65**% **39%** 35% 4

Oct/Nov/Dec

Female

Jul/Aug/Sep

Jan/Feb/Mar

Male

39%